

# 22-23 Climate Survey for Campus-based Staff

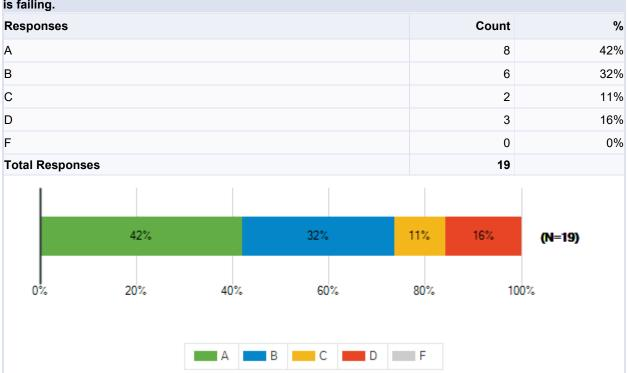
**Survey Results** 

### **Hutchison Elementary**

Lamar Consolidated ISD February 1 - 22, 2023



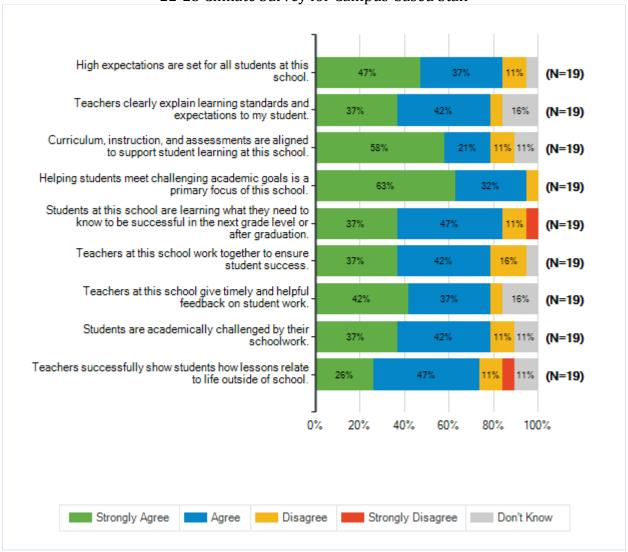
Students receive grades of A, B, C, D or F to report the quality of their work. What grade would you give the overall quality of the education at your school? On this scale, A represents outstanding, C is average and F is failing.



### How strongly do you agree or disagree with each of the following statements?

Below are statements about the quality of education your students receive at this school. As you respond, please think about your experiences this school year.

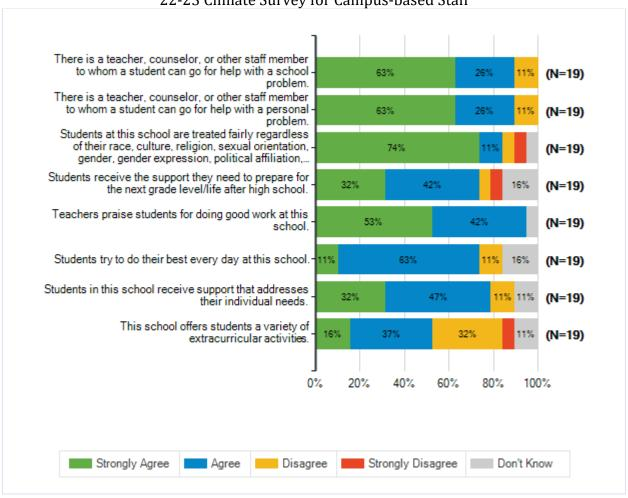
		Strongly Agree	Agree	Disagree	Strongly Disagree	Don't Know	Total Responses
	High expectations are set for	9	7	2	0	1	
(a)	High expectations are set for all students at this school.	47%	37%	11%	0%	5%	19
	Teachers clearly explain	7	8	1	0	3	
(b)	learning standards and expectations to my student.	37%	42%	5%	0%	16%	19
	Curriculum, instruction, and assessments are aligned to	11	4	2	0	2	
(c)	support student learning at this school.	58%	21%	11%	0%	11%	19
	Helping students meet	12	6	1	0	0	
(d)	challenging academic goals is a primary focus of this school.	63%	32%	5%	0%	0%	19
	Students at this school are learning what they need to	7	9	2	1	0	
(e)	know to be successful in the next grade level or after graduation.	37%	47%	11%	5%	0%	19
	Teachers at this school work	7	8	3	0	1	
(f)	together to ensure student success.	37%	42%	16%	0%	5%	19
	Teachers at this school give	8	7	1	0	3	
(g)	timely and helpful feedback on student work.	42%	37%	5%	0%	16%	19
	Students are academically	7	8	2	0	2	
(h)	challenged by their schoolwork.	37%	42%	11%	0%	11%	19
	Teachers successfully show	5	9	2	1	2	
(i)		26%	47%	11%	5%	11%	19



### How strongly do you agree or disagree with each of the following statements?

Below are statements about the support students receive at school. As you respond, please think about your experiences this school year.

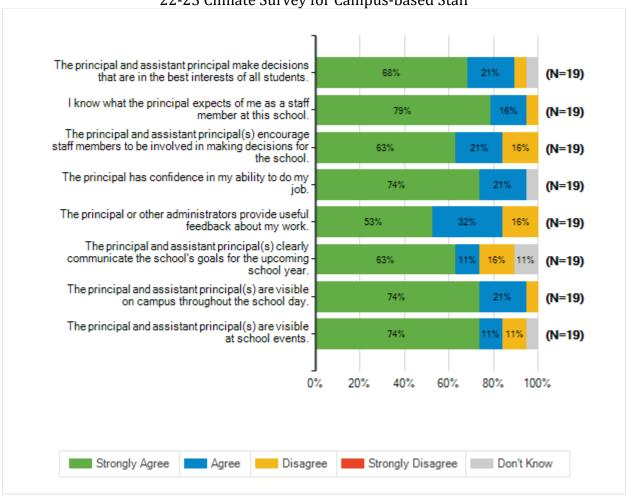
you	ur experiences this school ye	ar.					
		Strongly Agree	Agree	Disagree	Strongly Disagree	Don't Know	Total Responses
	There is a teacher, counselor, or other staff member to	12	5	2	0	0	
(a)	whom a student can go for help with a school problem.	63%	26%	11%	0%	0%	19
	There is a teacher, counselor, or other staff member to	12	5	2	0	0	
(b)	whom a student can go for help with a personal problem.	63%	26%	11%	0%	0%	19
	Students at this school are treated fairly regardless of their race, culture, religion,	14	2	1	1	1	
(c)	sexual orientation, gender, gender expression, political affiliation, physical appearance or ability.	74%	11%	5%	5%	5%	19
	Students receive the support they need to prepare for the	6	8	1	1	3	
(d)	next grade level/life after high school.	32%	42%	5%	5%	16%	19
	Teachers praise students for	10	8	0	0	1	
(e)	doing good work at this school.	53%	42%	0%	0%	5%	19
	Students to de their heat	2	12	2	0	3	
(f)	Students try to do their best every day at this school.	11%	63%	11%	0%	16%	19
	Students in this school	6	9	2	0	2	
(g)	receive support that addresses their individual needs.	32%	47%	11%	0%	11%	19
	This school offers students a	3	7	6	1	2	
(h)	variety of extracurricular activities.	16%	37%	32%	5%	11%	19

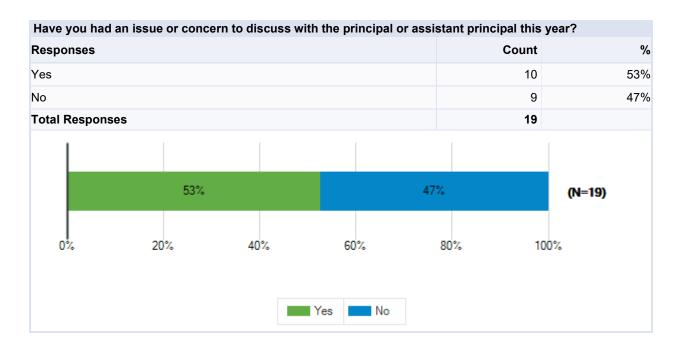


### How strongly do you agree or disagree with each of the following statements?

Below are statements related to your school's leadership. As you respond, please think about your experiences this school year.

exp	periences this school year.						
		Strongly Agree	Agree	Disagree	Strongly Disagree	Don't Know	Total Responses
	The principal and assistant principal make decisions that	13	4	1	0	1	
(a)	are in the best interests of all students.	68%	21%	5%	0%	5%	19
	I know what the principal	15	3	1	0	0	
(b)	expects of me as a staff member at this school.	79%	16%	5%	0%	0%	19
	The principal and assistant principal(s) encourage staff	12	4	3	0	0	
(c)	members to be involved in making decisions for the school.	63%	21%	16%	0%	0%	19
	The principal has confidence	14	4	0	0	1	
(d)	in my ability to do my job.	74%	21%	0%	0%	5%	19
	The principal or other	10	6	3	0	0	
(e)	administrators provide useful feedback about my work.	53%	32%	16%	0%	0%	19
	The principal and assistant principal(s) clearly	12	2	3	0	2	
(f)	communicate the school's goals for the upcoming school year.	63%	11%	16%	0%	11%	19
	The principal and assistant principal(s) are visible on	14	4	1	0	0	
(g)	campus throughout the school day.	74%	21%	5%	0%	0%	19
	The principal and assistant	14	2	2	0	1	
(h)	principal(s) are visible at school events.	74%	11%	11%	0%	5%	19





	bsp						
WI	nen you have had an issue o		o discuss wit	h a school a			
		Strongly Agree	Agree	Disagree	Strongly Disagree	Don't Know	Total Responses
	he or she was available to	7	2	0	1	0	
a)	he or she was available to talk to you.	70%	20%	0%	10%	0%	10
	he or she was courteous	6	3	1	0	0	
b)	and listened to your concerns.	60%	30%	10%	0%	0%	10
	he or she responded to	6	3	1	0	0	
c)	your concerns in a professional manner.	60%	30%	10%	0%	0%	10
	he or the received your	6	2	2	0	0	
d)	he or she resolved your concerns.	60%	20%	20%	0%	0%	10
	he or she w				1%		(N=10)
	he or she was cour	teous and list	ened to your	60%		30% 10%	
			concerns.				(N=10)
	he or she respor	nded to your c professio	oncerns in a onal manner.	60%		30% 10%	(N=10)
	he or sh	e resolved yo	ur concerns	60%	2	0% 20%	(N=10)
			0%	20%	40% 60%	80% 100%	

### How strongly do you agree or disagree with each of the following statements? Below are statements related to family engagement. As you respond, please think about your experiences this school year. **Strongly** Strongly Total Agree Disagree **Don't Know** Disagree **Agree** Responses 8 0 0 3 I regularly communicate with (a) parents about their child's 18 39% 44% 0% 0% 17% academic achievements. 7 2 6 0 3 Parents support me when (b) addressing an academic 18 33% 11% 0% 17% 39% problem with their child. 2 5 6 3 2 Parents support me when (c) addressing a behavior 18 28% 17% 11% 33% 11% problem with their child. 4 10 1 2 Parent input about student (d) learning needs is respected 18 22% 56% 6% 6% 11% and valued at this school. 2 3 8 1 4 Parent input is used to (e) improve instruction at this 18 17% 44% 11% 6% 22% school. I regularly communicate with parents about their 44% 39% 17% (N=18)child's academic achievements. Parents support me when addressing an academic problem 33% 39% 17% (N=18)with their child. Parents support me when addressing a behavior problem 28% (N=18)with their child. Parent input about student learning needs is respected 22% 56% (N=18)and valued at this school. Parent input is used to improve instruction at this 17% (N=18)school. 0% 20% 40% 60% 80% 100%

Strongly Disagree

Don't Know

Strongly Agree

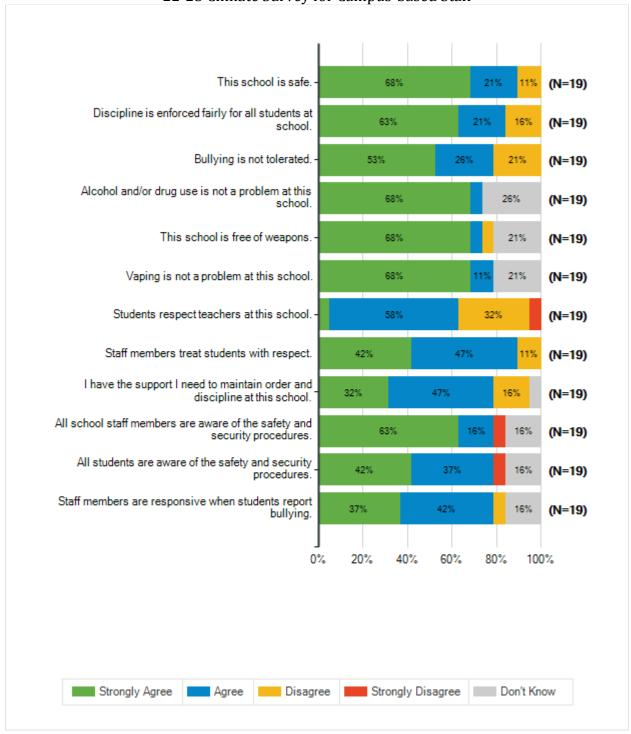
Agree

Disagree

How strongly do you agree or disagree with each of the following statements?

Below are statements related to safety and behavior. As you respond, please think about your experiences this school year.

	s school year.	Strongly Agree	Agree	Disagree	Strongly Disagree	Don't Know	Total Responses
		13	4	2	0	0	Responses
(a)	This school is safe.	68%	21%	11%	0%	0%	19
	D I	12	4	3	0	0	
(b)	Discipline is enforced fairly for all students at school.	63%	21%	16%	0%	0%	19
		10	5	4	0	0	
(c)	Bullying is not tolerated.	53%	26%	21%	0%	0%	19
	Alcohol and/or drug uso is not	13	1	0	0	5	
(d)	Alcohol and/or drug use is not a problem at this school.	68%	5%	0%	0%	26%	19
	This school is free of	13	1	1	0	4	
(e)	weapons.	68%	5%	5%	0%	21%	19
	Vaping is not a problem at	13	2	0	0	4	
(f)	this school.	68%	11%	0%	0%	21%	19
	Students respect teachers at	1	11	6	1	0	
(g)	this school.	5%	58%	32%	5%	0%	19
	Ctoff was well and two at at indenta	8	9	2	0	0	
(h)	Staff members treat students with respect.	42%	47%	11%	0%	0%	19
	I have the support I need to	6	9	3	0	1	
(i)	maintain order and discipline at this school.	32%	47%	16%	0%	5%	19
	All school staff members are	12	3	0	1	3	
(j)	aware of the safety and security procedures.	63%	16%	0%	5%	16%	19
	All students are aware of the	8	7	0	1	3	
(k)	safety and security procedures.	42%	37%	0%	5%	16%	19
	Staff members are	7	8	1	0	3	
(I)	responsive when students report bullying.	37%	42%	5%	0%	16%	19



### How strongly do you agree or disagree with each of the following statements? Below are statements about how your school operates. As you respond, please think about your experiences this school year. **Strongly** Strongly Total Agree Disagree **Don't Know** Disagree **Agree** Responses 6 2 10 0 (a) My instructional materials are in good condition. 19 32% 53% 5% 0% 11% 2 I have the materials I need — 7 9 0 (b) such as textbooks, computers 19 and visual aids — to 37% 47% 5% 0% 11% effectively teach my classes. 2 9 7 1 0 (c) My school is kept clean. 19 47% 11% 0% 37% 5% This school is well-7 10 1 0 maintained, with working air (d) conditioning and heat, 19 5% 0% 53% 37% 5% adequate lighting, and wellkept grounds. My instructional materials are in good condition. -32% 53% (N=19)I have the materials I need - such as textbooks. computers and visual aids - to effectively teach my 37% (N=19)My school is kept clean. -47% 37% (N=19)This school is well-maintained, with working air conditioning and heat, adequate lighting, and -53% (N=19) well-kept grounds. 0% 20% 40% 60% 80% 100% Agree Strongly Agree Disagree Strongly Disagree Don't Know

### How strongly do you agree or disagree with each of the following statements? Below are statements related to faculty relations and support. As you respond, please think about your experiences this school year. **Strongly** Strongly Total Agree Disagree **Don't Know** Disagree **Agree** Responses 12 5 2 0 0 Collaboration is encouraged (a) among teachers and staff at 19 63% 26% 11% 0% 0% this school. 12 1 I feel respected and 4 0 (b) supported by the principal 19 and other administrators at 63% 21% 11% 5% 0% this school. 2 7 9 1 0 I feel respected and (c) supported by other teachers 19 37% 11% 0% 47% 5% at this school. 11 6 0 1 (d) I enjoy working at this school. 19 58% 32% 0% 5% 5% Collaboration is encouraged among teachers and staff 63% (N=19) at this school. I feel respected and supported by the principal and 63% (N=19)other administrators at this school. I feel respected and supported by other teachers at 37% (N=19)this school. I enjoy working at this school. 58% (N=19)0% 20% 40% 60% 80% 100%

Strongly Agree

Agree

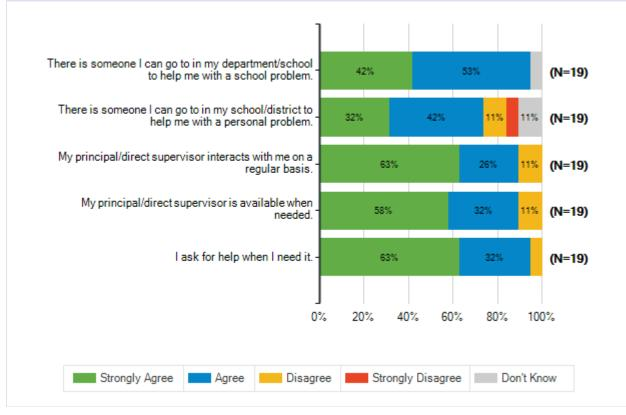
Disagree

Strongly Disagree

Don't Know

# How strongly do you agree or disagree with each of the following statements? Below are additional statements about staff support. As you respond, please think about your experiences this school year.

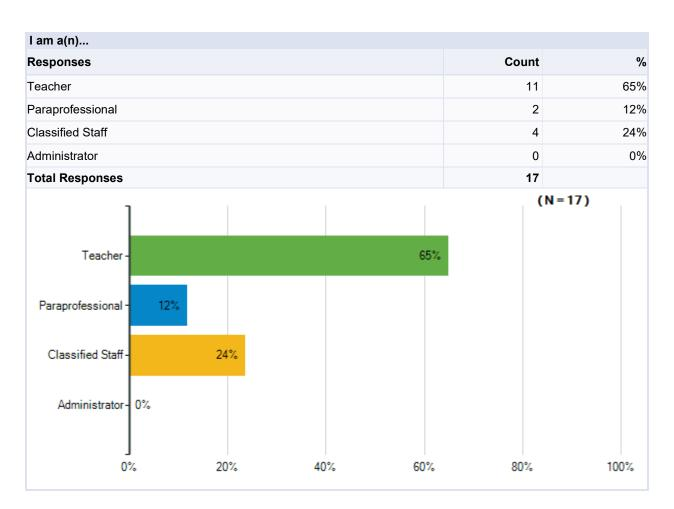
		Strongly Agree	Agree	Disagree	Strongly Disagree	Don't Know	Total Responses
	There is someone I can go to in my department/school to	8	10	0	0	1	
(a)	help me with a school problem.	42%	53%	0%	0%	5%	19
	There is someone I can go to	6	8	2	1	2	
(b)	in my school/district to help me with a personal problem.	32%	42%	11%	5%	11%	19
	My principal/direct supervisor	12	5	2	0	0	
(c)	interacts with me on a regular basis.	63%	26%	11%	0%	0%	19
	My principal/direct supervisor	11	6	2	0	0	
(d)	My principal/direct supervisor is available when needed.	58%	32%	11%	0%	0%	19
		12	6	1	0	0	
(e)	I ask for help when I need it.	63%	32%	5%	0%	0%	19



### How strongly do you agree or disagree with each of the following statements? Below are additional statements about the professional development you have received throughout your time with Lamar CISD. **Strongly** Strongly Total **Agree** Disagree **Don't Know** Disagree **Agree** Responses 10 3 3 1 1 LCISD offers quality (a) professional development 18 17% 56% 17% 6% 6% opportunities. I have been provided with professional development 6 9 1 1 1 (b) opportunities and/or training to meet the current 18 33% 50% 6% 6% 6% requirements and expectations of my job. 0 0 9 8 1 I feel prepared to meet the 18 needs of my students. 50% 6% 0% 44% 0% 7 1 0 I am provided resources to (d) meet the needs of my 18 44% 39% 11% 6% 0% students. LCISD offers quality professional development 56% (N=18)opportunities. I have been provided with professional development opportunities and/or training to meet the current -33% (N=18)requirements and expectations of my job. I feel prepared to meet the needs of my students. -50% (N=18)I am provided resources to meet the needs of my 44% 39% (N=18)students. 0% 20% 40% 60% 80% 100% Strongly Agree Disagree Strongly Disagree Don't Know Agree

### **Overall Perceptions of Equity** Thinking about Lamar CISD, how strongly do you agree or disagree with each of the following statements? Strongly Strongly **Total** Agree Disagree **Don't Know** Agree Disagree Responses 7 9 1 1 1 All students have equitable (a) access and opportunity to 19 37% 5% 47% 5% 5% succeed. 5 5 4 1 4 The district distributes (b) resources equitably to all 19 21% 26% 21% 5% 26% schools in the district. The district equitably 9 5 2 0 3 represents students and (c) families of diverse 19 47% 26% 11% 0% 16% backgrounds. 8 5 0 2 (d) The district treats students equitably. 19 42% 26% 21% 0% 11% 0 4 6 5 4 Curriculum materials are 19 culturally diverse. 21% 32% 26% 0% 21% All students have equitable access and opportunity to 37% 47% (N=19) succeed. The district distributes resources equitably to all 21% 26% 21% 26% (N=19) schools in the district. The district equitably represents students and 47% 16% (N=19)families of diverse backgrounds. The district treats students equitably. -42% 26% 11% (N=19)Curriculum materials are culturally diverse. -21% 26% 21% (N=19)0% 20% 40% 60% 80% 100% Strongly Agree Agree Disagree Strongly Disagree

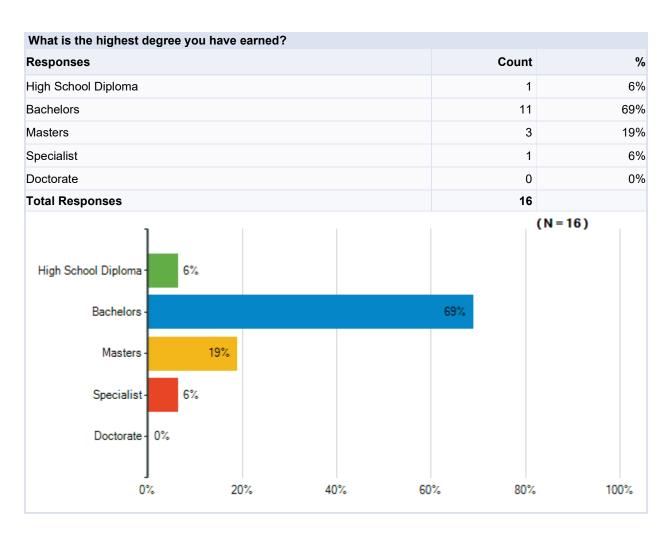
### **Culture and Climate** Thinking about your school, how strongly do you agree or disagree with each of the following statements? Strongly Strongly Total Agree Disagree **Don't Know** Agree Disagree Responses School leaders and staff at 14 4 0 0 1 (a) my student's school are welcoming to families of all 19 0% 74% 21% 0% 5% cultures. School leaders and staff at 3 0 0 15 1 my student's school are 19 welcoming to families of all 79% 16% 0% 0% 5% economic backgrounds. School leaders and staff at 14 4 0 0 1 my student's school are welcoming to families of all 19 74% 21% 0% 0% 5% races/ethnicities. School leaders and staff at 13 5 0 0 1 my student's school are welcoming to families of all 19 68% 26% 0% 0% 5% religions. School leaders and staff at 14 4 0 0 1 my student's school are (e) welcoming to families who 19 74% 21% 0% 0% 5% speak languages other than English. School leaders and staff at my student's school are 74% 21% (N=19)welcoming to families of all cultures. School leaders and staff at my student's school are 79% (N=19)welcoming to families of all economic backgrounds. School leaders and staff at my student's school are 74% (N=19)welcoming to families of all races/ethnicities. School leaders and staff at my student's school are 68% 26% (N=19)welcoming to families of all religions. School leaders and staff at my student's school are welcoming to families who speak languages other than -74% (N=19)English. 0% 20% 40% 60% 80% 100% Strongly Agree Agree Disagree Strongly Disagree Don't Know

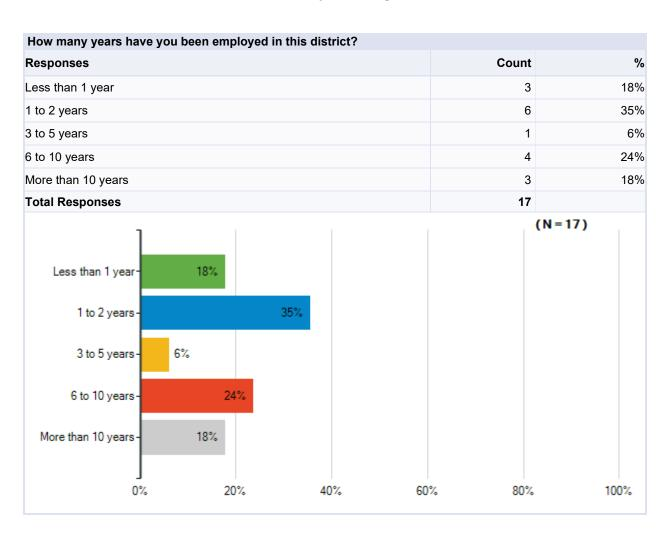


Responses			Count	(
Pre-Kindergarten			2	25
Kindergarten			4	509
Grade 1			6	75
Grade 2			6	75
Grade 3			7	889
Grade 4			7	88
Grade 5			6	75
Grade 6			0	0,
Grade 7			0	0,
Grade 8			0	0
Grade 9			0	0
Grade 10			0	0,
Grade 11			0	0,
Grade 12			0	0,
Total Unique Responses			8	
Total Responses			38	
Pre-Kindergarten - Kindergarten - Grade 1 - Grade 2 -	25%	50%	(N = 8)	
Grade 3			88%	
Grade 4 - Grade 5 - Grade			88% 7 <b>5%</b>	
Grade 6 - 0%				
0 1 7 00				
Grade 7 - 0%				
Grade 8 - 0%				
Grade 8 - 0% Grade 9 - 0%				
Grade 8 - 0%				
Grade 8 - 0% Grade 9 - 0% Grade 10 - 0%				

			C	Count	9
				4	44%
				3	33%
				2	22%
				2	22%
				0	0%
g Arts				0	0%
				0	0%
}				2	22%
				1	11%
				0	0%
				1	11%
					22%
				9	
ematics - Science - Studies - guages - 0% Ing Arts - 0% In	22% 22% 22%	44% %		(N=9)	
	ing Arts - 0% lucation - 0% lucation - 11% lucational - 0%	ge Arts - ematics - 22% Studies - 22% guages - 0% ing Arts - 0% lucation - 0% earners - 22% lucation - 11% cational - 0%	ge Arts - 44% ematics - 33% Science - 22% Studies - 22% guages - 0% ing Arts - 0% ucation - 0% earners - 22% ucational - 0%	ge Arts - 44% ematics - 33% Science - 22% Studies - 22% guages - 0% ing Arts - 0% lucation - 0% earners - 22% lucation - 11% cational - 0%	g Arts 0  10  11  10  17  17  (N=9)  18  19  19  10  10  10  11  10  10  11  10  10

**Note:** Multiple answers per participant possible. Percentages added may exceed 100 since a participant may select more than one answer for this question.





Responses  Asian  Native Hawaiian or Pacific Islander  Black or African American  Multi-Racial  Hispanic or Latino  White  American Indian and Alaska Native  Total Responses  Asian-6%  Native Hawaiian or Pacific Islander-0%  Black or African American-12%	Count  1 0 2 0 4 10 0 17	% 6% 0% 12% 0% 24% 59% 0%
Native Hawaiian or Pacific Islander  Black or African American  Multi-Racial  Hispanic or Latino  White  American Indian and Alaska Native  Total Responses  Asian 6%  Native Hawaiian or Pacific Islander 0%	0 2 0 4 10 0	0% 12% 0% 24% 59%
Black or African American  Multi-Racial  Hispanic or Latino  White  American Indian and Alaska Native  Total Responses  Asian—6%  Native Hawaiian or Pacific Islander—0%	2 0 4 10 0 17	12% 0% 24% 59%
Multi-Racial Hispanic or Latino White American Indian and Alaska Native Total Responses  Asian—6% Native Hawaiian or Pacific Islander—0%	0 4 10 0 17	0% 24% 59% 0%
Hispanic or Latino  White  American Indian and Alaska Native  Total Responses  Asian-6%  Native Hawaiian or Pacific Islander-0%	4 10 0 17	24% 59% 0%
White American Indian and Alaska Native  Total Responses  Asian 6%  Native Hawaiian or Pacific Islander 0%	10 0 <b>17</b>	59% 0%
American Indian and Alaska Native  Total Responses  Asian-6%  Native Hawaiian or Pacific Islander-0%	0 <b>17</b>	0%
Total Responses  Asian - 6%  Native Hawaiian or Pacific Islander - 0%	17	
Asian - 6%  Native Hawaiian or Pacific Islander - 0%		(N = 17)
Native Hawaiian or Pacific Islander - 0%		(N=17)
Multi-Racial - 0%  Hispanic or Latino- 24%  White - 59%  American Indian and Alaska Native - 0%		